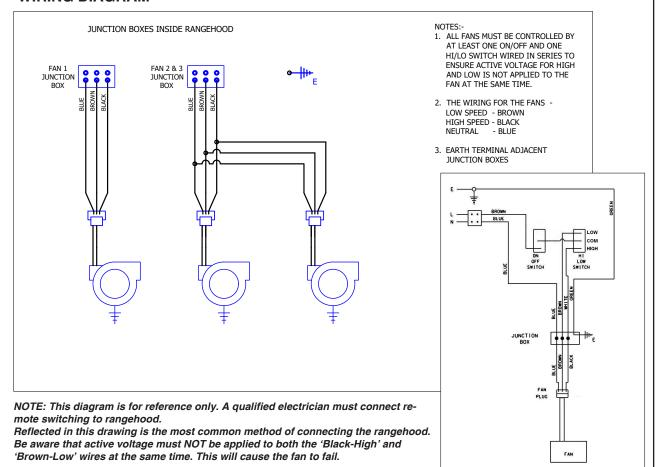




# REMOTE SWITCHING SPECIFICATIONS 3 FAN (no lights)

- 1. Wiring to the appliance must comply with State and local regulations.
- 2. Switching is not provided with this unit.
- 3. You may use any approved switching to connect the rangehood (e.g. Clipsal switches).
- 4. All fans must be controlled by at least one ON/OFF and one HI/LO switch.
- 5. Please refer to wiring diagram below for detailed wiring information.

#### WIRING DIAGRAM

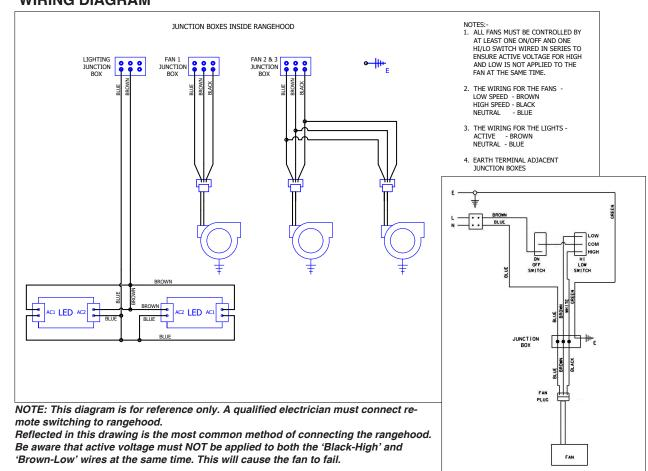






## REMOTE SWITCHING SPECIFICATIONS 3 FAN with LED

- 1. Wiring to the appliance must comply with State and local regulations.
- 2. Switching is not provided with this unit.
- 3. You may use any approved switching to connect the rangehood (e.g. Clipsal switches).
- 4. All fans must be controlled by at least one ON/OFF and one HI/LO switch.
- 5. Please refer to wiring diagram below for detailed wiring information.



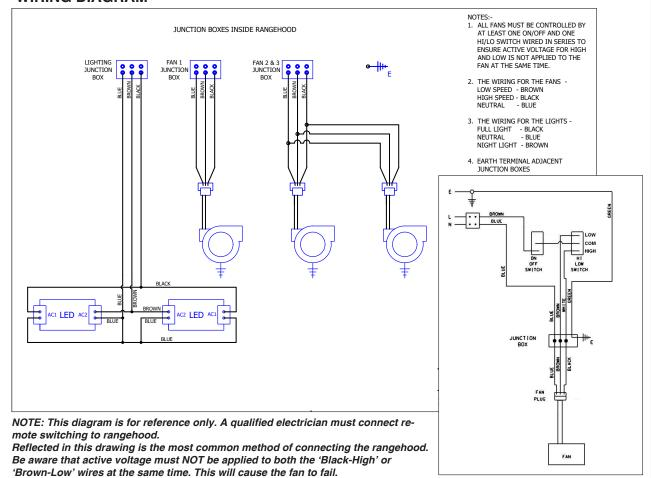
#### WIRING DIAGRAM





## REMOTE SWITCHING SPECIFICATIONS 3 FAN, LED and NIGHTLIGHT

- 1. Wiring to the appliance must comply with State and local regulations.
- 2. Switching is not provided with this unit.
- 3. You may use any approved switching to connect the rangehood (e.g. Clipsal switches).
- 4. All fans must be controlled by at least one ON/OFF and one HI/LO switch.
- 5. Please refer to wiring diagram below for detailed wiring information.



### WIRING DIAGRAM